

PRODUCT DESCRIPTION

9719 Series 24" Wall Mirror

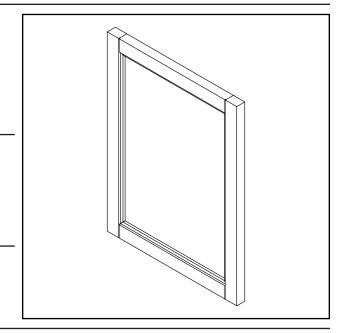
- Available in Slate (SLT) or Black Ash (BKA) Finish
- Stainless Steel Accents
- Includes Wall Cleat For Easy Installation

PRODUCT MEASUREMENTS

Width: 24"Depth: 1.5"Height: 32"

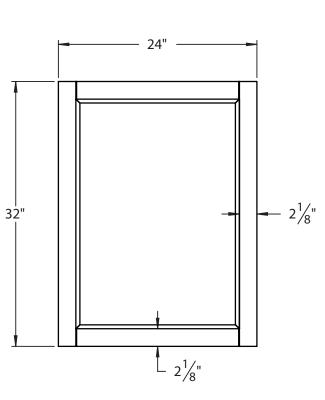
RECOMMENDED ACCESSORIES

5264 Vanity Base

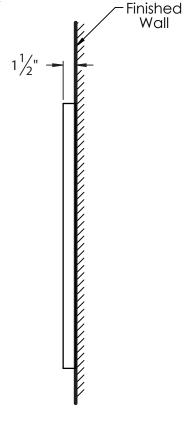


ROUGHING-IN DIMENSIONS

Please Note: All drawings contain the necessary measurements which are subject to standard industry tolerances. They are stated in inches and are non-binding. Exact measurements, in particular for customized installation scenarios, can only be taken from the finished product.







SIDE VIEW